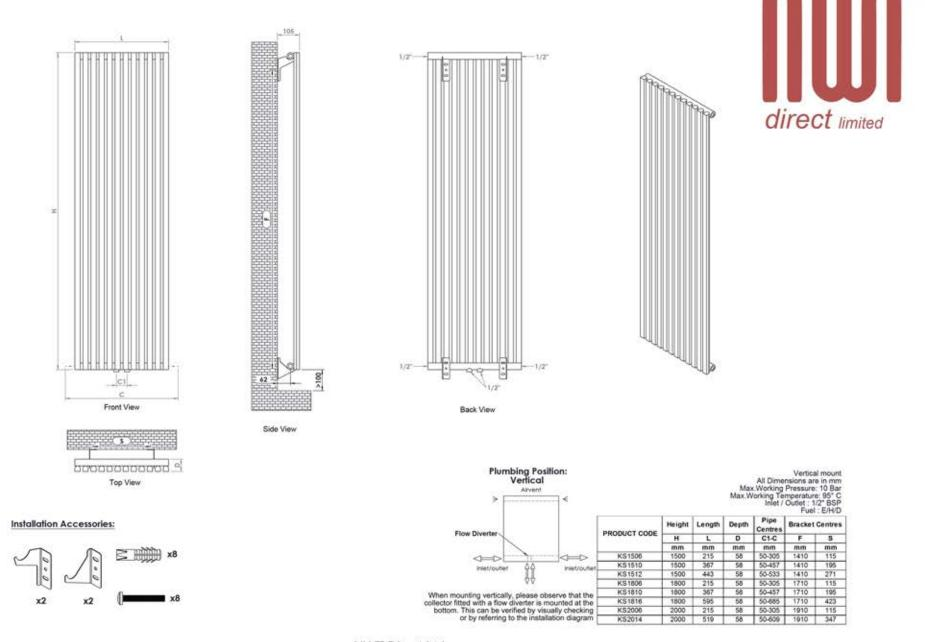
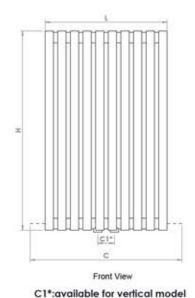
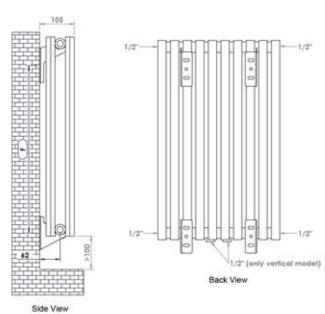
Ultraheat "Klon" Designer Single D-Profile Vertical Radiators



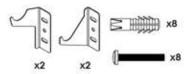
Ultraheat "Klon" Designer Double D-Profile Vertical Radiators

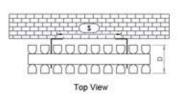






Installation Accessories:





Flow Diverter (for vertical model)

Plumbing Position: Vertical

inlet/outlet

For Vertical Models: When mounting vertically, please observe that the collector fitted with a flow diverter is mounted at the bottom. This can be verified by visually checking or by referring to the installation diagram

Vertical mount
All Dimensions are in mm
Max.Working Pressure: 10 Bar
Max.Working Temperature: 95° C
Inlet / Outlet: 1/2" BSP
Fuel: E/H/D

PRODUCT CODE	Height H mm	Length L mm	Depth D mm	Pipe Centres C1-C mm	Bracket Centres	
					F mm	S
KD1506	1500	215	85	50-305	1410	116
KD1510	1500	367	85	50-457	1410	195
KD1514	1500	519	85	50-609	1410	347
KD1806	1800	215	85	50-305	1710	116
KD1810	1800	367	85	50-457	1710	195
KD1812	1800	443	85	50-533	1710	271
KD1814	1800	519	85	50-609	1710	347
KD1816	1800	595	85	50-685	1710	423
KD2006	2000	215	85	50-305	1910	116
KD2010	2000	367	85	50-457	1910	195
KD2014	2000	519	85	50-609	1910	347